

(An Autonomous Institution - AFFILIATED TO ANNA UNIVERSITY, CHENNAI)
S.P.G.Chidambara Nadar - C.Nagammal Campus

S.P.G.C. Nagar, K.Vellakulam - 625 701 (Near VIRUDHUNAGAR).



## NAAC – CRITERION 2

## **Teaching – Learning & Evaluation**

# 2.7.1 Student Satisfaction Survey [Proofs]

#### **INDEX**

S. No.	Items	Page Number
1.	NAAC Student Satisfaction Survey - Questionnaire	3
2.	Student Satisfaction Survey – Students Response	9
3.	Student Satisfaction Survey – Summary Analysis	10
4.	Student Satisfaction Survey – Report	19
5.	Sample – Student Satisfaction Survey Students Response	20

## National Assessment and Accreditation Council (NAAC) Student Satisfaction Survey

#### **Key Indicator - 2.7.1**

#### **Under Criterion II of Teaching – Learning and Evaluation**

#### **Guidelines for Students**

NAAC (National Assessment and accreditation council) is conducting a Student Satisfaction Survey regarding Teaching – Learning and Evaluation, which will help to upgrade the quality in higher education. A student will have to respond to all the questions given in the following format with her/his sincere effort and thought. Her/his identity will not be revealed.

A) Please confirm this is the first and only time you answer this survey.								
	a)	Yes		b) No		1		
B) Age:			C) College	Name:				
D) Gende	er:	a) Fema	ale 🗆 b) l	Male		c) T	ransgender	
a)	Bach	1 0	m are you  b) I  e) 0	Master's	iow?	)	c) MPhil	
a)	Arts	ct area a	,	rently pursi Commerce e) Oth			c) Science	

#### Instructions to fill the questionnaire

- All questions should be compulsorily attempted.
- Each question has five responses, choose the most appropriate one.
- The response to the qualitative question no. 21 is student's opportunity to give suggestions or improvements; she/he can also mention weaknesses of the institute here. (Kindly restrict your response to teaching learning process only)

#### **Criterion II – Teaching–Learning and Evaluation**

#### **Student Satisfaction Survey on Teaching Learning Process**

Following are questions for online student satisfaction survey regarding teaching learning process.

1.	How much of the syllabus was covered in the class?
	4 – 85 to 100%
	3 – 70 to 84%
	2 – 55 to 69%
	1–30 to 54%
	0 –Below 30%

- 2. How well did the teachers prepare for the classes?
  - 4 –Thoroughly
  - 3 Satisfactorily
  - 2 Poorly
  - 1 Indifferently
  - 0 Won't teach at all
- 3. How well were the teachers able to communicate?
  - 4 Always effective
  - 3 Sometimes effective
  - 2 Just satisfactorily
  - 1– Generally ineffective
  - 0– Very poor communication
- 4. The teacher's approach to teaching can best be described as
  - 4– Excellent
  - 3 Very good
  - 2 Good
  - 1 Fair
  - 0-Poor

- 5. Fairness of the internal evaluation process by the teachers. 4 Always fair
  - 3 Usually fair
  - 2 Sometimes unfair
  - 2 Sometimes unfair 1 – Usually unfair
  - 0- Unfair
- 6. Was your performance in assignments discussed with you?
  - 4 Every time
  - 3 Usually
  - 2 Occasionally/Sometimes
  - 1 Rarely
  - 0– Never
- 7. The institute takes active interest in promoting internship, student exchange, field visit opportunities for students.
  - 4-Regularly
  - 3 Often
  - 2 Sometimes
  - 1 Rarely
  - 0-Never
- 8. The teaching and mentoring process in your institution facilitates you in cognitive, social and emotional growth.
  - 4-Significantly
  - 3 Very well
  - 2 Moderately
  - 1 Marginally
  - 0– Not at all
- 9. The institution provides multiple opportunities to learn and grow.
  - 4 Strongly agree
  - 3 Agree
  - 2 Neutral
  - 1 Disagree
  - 0-Strongly disagree

- 10. Teachers inform you about your expected competencies, course outcomes and programme outcomes.
  - 4 -Every time
  - 3 Usually
  - 2– Occasionally/Sometimes
  - 1 Rarely
  - 0– Never
- 11. Your mentor does a necessary follow-up with an assigned task to you.
  - 4 -Every time
  - 3 Usually
  - 2 Occasionally/Sometimes
  - 1 Rarely
  - 0 I don't have a mentor
- 12. The teachers illustrate the concepts through examples and applications.
  - 4 -Every time
  - 3 Usually
  - 2 Occasionally/Sometimes
  - 1–Rarely
  - 0 Never
- 13. The teachers identify your strengths and encourage you with providing right level of challenges.
  - 4 Fully
  - 3 Reasonably
  - 2 Partially
  - 1 Slightly
  - 0- Unable to
- 14. Teachers are able to identify your weaknesses and help you to overcome them.
  - 4 Every time
  - 3 Usually
  - 2 Occasionally/Sometimes
  - 1 Rarely
  - 0 Never

- 15. The institution makes effort to engage students in the monitoring, review and continuous quality improvement of the teaching learning process.
  - 4 Strongly agree
  - 3 Agree
  - 2 Neutral
  - 1 Disagree
  - 0 Strongly disagree
- 16. The institute/ teachers use student centric methods, such as experiential learning, participative learning and problem solving methodologies for enhancing learning experiences.
  - 4 To a great extent
  - 3 Moderate
  - 2 Some what
  - 1 Very little
  - 0 Not at all
- 17. Teachers encourage you to participate in extracurricular activities.
  - 4 Strongly agree
  - 3 Agree
  - 2 Neutral
  - 1 Disagree
  - 0 Strongly disagree
- 18. Efforts are made by the institute/ teachers to inculcate soft skills, life skills and employability skills to make you ready for the world of work.
  - 4 -To a great extent
  - 3 Moderate
  - 2 Some what
  - 1 Very little
  - 0 Not at all
- 19. What percentage of teachers use ICT tools such as LCD projector, Multimedia, etc. while teaching.
  - 4 Above 90%
  - 3 70 89%
  - 2 50 69%
  - 1 30 49%
  - 0 Below 29%

20. The overall quality of teaching-learning process in your institute is very good.  4 –Strongly agree  3 – Agree  2 – Neutral  1 – Disagree  0 – Strongly disagree	
21. Give three observation / suggestions to improve the overall teaching – learning experient in your institution.	ce
a)	
b)	

c)



(An Autonomous Institution - AFFILIATED TO ANNA UNIVERSITY, CHENNAI)

S.P.G.Chidambara Nadar - C.Nagammal Campus
S.P.G.C. Nagar, K.Vellakulam - 625 701 (Near VIRUDHUNAGAR).

## **Student Satisfaction Survey**

Students Response – <u>Student Satisfaction Survey.xlsx</u>

Forms(https://www.office.com/launch/forms?auth=2&from=FormsDomain)



### Student Satisfaction Survey

1355

Responses

05:34

Average time to complete

Active

Status

1. Please confirm this is the first and only time you answer this survey

1333

22



2. Age:

1354

Responses

Latest Responses

"18"

"21"

"21"

340 respondents (25%) answered 18 for this question.

**FEMINA** 

cladiya

Saishwarya

Years

P Cerli

219

Manoah

**FATHIMA** 

#### 3. College Name

1355

Responses

#### Latest Responses

"Kamaraj college of engineering and technology"

"Kamaraj college of engineering and technology"

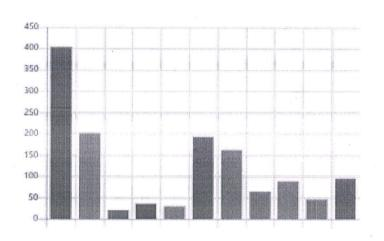
"Kamaraj College of Engineering and Technology"

1260 respondents (93%) answered engineering and technology for this question.

## engineering and technology Kamaraj college college of engineering


#### 4. Department

CSE	402
♠ ECE	201
■ EIE	20
● EEE	34
Polymer Technology	29
Information Technology	192
Bio Technology	161
Civil Engineering	64
Mechanical Engineering	88
Mechatronics Engineering	44
AI & DS	95



#### 5. Year

	Lyear	381
0	II year	379
0	III year	258
	IV year	310
0	Other	1



#### 6. Gender:

0	Female	537
0	Male	818
	Transgender	0



#### 7. What degree program are you pursuing now?

0	Bachelor's	1325
•	Master's	7
0	MPhil	0
0	Doctorate	2
0	Other	21




#### 8. What subject area are you currently pursuing?(Choose Professional for Engineering)

0	Arts	1
0	Commerce	2
0	Science	121
0	Professional	1113
0	Other	118



#### 9. How much of the syllabus was covered in the class?

♦ 4 − 85 to 100% 816 3 - 70 to 84% 263 2 – 55 to 69% 133 1- 30 to 54% 117 0 -Below 30% 26



#### 10. How well did the teachers prepare for the classes?

0	4 –Thoroughly	570
	3 – Satisfactorily	741
0	2 - Poorly	28
0	1 – Indifferently	13
0	0 – Won't teach at all	3




#### 11. How well were the teachers able to communicate?

	4 – Always effective	770
0	3 – Sometimes effective	441
	2 – Just satisfactorily	127
0	1– Generally ineffective	11
0	0- Very poor communication	6




#### 12. The teacher's approach to teaching can best be described as

0	4– Excellent	583
0	3 – Very good	519
	2 – Good	226
•	1 – Fair	19
	0- Poor	8



- 1/25/22, 12:06 PM
  - 13. Fairness of the internal evaluation process by the teachers.
    - 4 Always fair 672 3 - Usually fair 557
    - 2 Sometimes unfair 93
    - 1 Usually unfair 20
    - 0- Unfair 13



- 14. Was your performance in assignments discussed with you?
  - 4 Every time 632 3 – Usually 554 2 – Occasionally/Sometimes 128
    - 1 Rarely 27
  - 0-- Never 14



- 15. The institute takes active interest in promoting internship, student exchange, field visit opportunities for students.
  - 4 Regularly 585 3 – Often 417 2 - Sometimes 223 1 - Rarely 77
  - 0- Never 53



- 16. The teaching and mentoring process in your institution facilitates you in cognitive, social and emotional growth.
  - 4 Significantly 540
  - 3 Very well 590
  - 2 Moderately 182 1 - Marginally 25
  - 0- Not at all 18




- 17. The institution provides multiple opportunities to learn and grow.
  - 4 Strongly agree 612 3 – Agree 582 2 – Neutral 132
  - 1 Disagree 18 0- Strongly disagree 11




- 18. Teachers inform you about your expected competencies, course outcomes and programme outcomes
  - 4 Every time 692 3 – Usually 528 2- Occasionally/Sometimes 99 1 – Rarely 28 0- Never 8



- 19. Your mentor does a necessary follow-up with an assigned task to you.
  - 4 Every time 662 3 – Usually 541 2 – Occasionally/Sometimes 107 ♠ 1 - Rarely 40 0 − I don't have a mentor



- 20. The teachers illustrate the concepts through examples and applications.
  - 4 Every time 668 3 – Usually 534 2 - Occasionally/Sometimes 126 1- Rarely 16 0 - Never 11



21. The teachers identify your strengths and encourage you with providing right level of challenges.

4 – Fully	631
3 – Reasonably	501
2 – Partially	165
1 – Slightly	37
O- Unable to	21



22. Teachers are able to identify your weaknesses and help you to overcome them.

■ 4 – Every time	580
3 – Usually	527
2 – Occasionally/Sometimes	161
1 – Rarely	59
∅ 0 – Never	28




23. The institution makes effort to engage students in the monitoring, review and continuous quality improvement of the teaching learning process.

<b>4</b>	– Strongly agre	594
3	– Agree	584
2	– Neutra	141
1	– Disagree	24
0	– Strongly disagree	12



24. The institute/ teachers use student centric methods, such as experiential learning, participative learning and problem solving methodologies for enhancing learning experiences.

0	4 – To a great extent	613
0	3 – Moderate	573
	2 – Some what	120
0	1 – Very little	37
0	0 – Not at all	12



25. Teachers encourage you to participate in extracurricular activities.

22

4 – Strongly agree 648 3 – Agree 523 2 – Neutral 132 1 – Disagree 30

0 - Strongly disagree



- 26. Efforts are made by the institute/ teachers to inculcate soft skills, life skills and employability skills to make you ready for the world of work.
  - 4 To a great extent 651 3 - Moderate 539 2 - Some what 125 1 – Very little 28 0 – Not at all 12



- 27. What percentage of teachers use ICT tools such as LCD projector, Multimedia, etc. while teaching.
  - 4 Above 90% 693 3 - 70 - 89%483 2 - 50 - 69% 139 1 - 30 - 49%26 0 – Below 29% 14



- 28. The overall quality of teaching-learning process in your institute is very good.
  - 4 –Ströngly agree 643 3 – Agree 557 2 - Neutral 132 1 – Disagree 14 0 – Strongly disagree



29. Give three observation / suggestions to improve the overall teaching - learning experience in your institution.

577

Responses

Latest Responses

60 respondents (10%) answered students for this question.

learning will be good

experience-good

Interact more with students

interaction with all students

teaching methods students

way of teaching

friendly with students class

No suggestions

talks for the students process so good Good teaching teaching is good communication in all students student with interest good at teaching Good teacher Overall teaching

feedback In-charge

Dean Academics

Dr. R. SURESH BABU, M.E., M.B.A., Ph.D., Professor & Dean (Academic Courses) KAMARAJ College of Engineering and Technology (Autonomous)

S.P.G. Chidambara Nadar - C. Nagammal Campus, S.P.G.C. Nagar, K. Vellakulam - 625 701 (Near VIRUDHUNAGAR).

Dr. I. Ganesh Moorthy, M.Tech., Ph.D. Coordinator

Internal Quality Assurance Cell KAMARAJ College of Engineering and Technology

(Autonomous)

S.P.G. Chidambara Nadar - C. Nagammal Campus S.P.G.C. Nagar, K. Vellakulam - 625 701

(Near VIRUDHUNAGAR)

Dr. S. SENTHIL, M.E., Ph.D.,

PRINCIPAL (I/c) KAMARAJ College of Engineering and Technology

S.P.G. Chidambara kadar - G. Nagammal Campus,

S.P.G.C. Nogar, K. Vellakulam - 625 701. (Near VIRUDHUNAGAR).



(An Autonomous Institution - AFFILIATED TO ANNA UNIVERSITY, CHENNAI)

S.P.G.Chidambara Nadar - C.Nagammal Campus S.P.G.C. Nagar, K.Vellakulam - 625 701 (Near VIRUDHUNAGAR).

## Report on Student Satisfaction Survey

Students Satisfaction Survey as stated by NAAC was collected from all the students of our institution. Out of 1911 students (I, II, III & IV year) 1355 responses were received. The students' Satisfaction Survey feedback is helpful in determining the institution's teaching and learning process. Based on the findings, it is identified that the faculty members positively associate with their students. Most students felt that the teachers covered the subject in the allotted time because they prepared ahead of time. In addition, effective teaching methods and the use of modern tools and more illustrations of concepts through outstanding examples assist them in better comprehending concepts and offer them many opportunities to learn and improve.

Most of our college students agreed that our college encourages them to participate in internships and field visits. Students stated that faculty members are unbiased when grading the answer scripts. As seen by the analysis, mentors frequently monitor their mentees. The mentees strength & weakness are discovered and fully supported by the mentors. The majority of students agreed that the institution's teaching and mentoring processes assist them in improving their cognitive, social, and emotional skills. Students are satisfied with the excellent teaching and learning opportunities provided by our college.

Sur-Peedback In-charge

Dr. R. Super A Cademic SM.B.A.Ph.D.,
Professor & Legan (Academic Courses)
KAMARAJ Collegs of Engineering and Technology

S.P.G. Chidambara Nadar - C. Nagammal Campus, S.P.G.C. Nagar, K. Veltukulam - 625 701 IQAC Co-ordinator

Dr. I. Ganesh Moorthy, M.Tech, Ph.D.

Internal Quality Assurance Cell
KAMARAJ College of Engineering and Technology

(Autonomous)

S.P.G. Chidambara Nadar - C. Nagammal Campus.

S.P.G.C. Nagar, K. Vellakulani - 625 701 (New VIRUDHUNAGAR) v. E. Fh.D.

KAMARAJ Co Principal and Technology

S.P.G. Chidembara Nadar - C. Nagammal Campus, S.P.G.C. Nagar, K. Vellakulam - 625 701. (Near VIRUDHUNAGAR).

	t		0.4.0.0
<b>&lt;</b> 255	НЕМА.Т	~	04:36 Time to comple
1. Please confir	m this is the first and o	only time you answe	r this survey *
( Yes			
O No			
2 4 ~ ~ . *			
2. Age: *			
18			
	,		
3. College Name	Α*		
***************************************			
Kamaraj colleg	ge of engineering and tech	nology	
	ė.		
4. Department *	S. E.		
4. Department *	•		

O Polymer Technology

Bio Technology

Information Technology

Civil Engineering
Mechanical Engineering
Mechatronics Engineering
AI & DS
5. Year *
I year
① Il year
III year
O IV year
6. Gender: *
Female
Male
Transgender
7. What degree program are you pursuing now? *
Bachelor's
Master's
Doctorate
Other

8. What subject area are you currently pursuing?(Choose Professional for Engineering) \*

PM <sub>7</sub>		Microsoft Forms Arts
	0	Commerce
	(6)	Science
	()	Professional
		Other
9.	Hov	w much of the syllabus was covered in the class? *
	(1)	4 – 85 to 100%
	0	3 – 70 to 84%
	0	2 – 55 to 69%
	0	1– 30 to 54%
	0	0 –Below 30%
10.	Hov	w well did the teachers prepare for the classes? *
		4 –Thoroughly
	(1)	3 – Satisfactorily
	0	2 – Poorly
		1 – Indifferently
	0	0 – Won't teach at all
11.	Hov	wwell were the teachers able to communicate? *
	() <i>.</i>	4 – Always effective
	(iii)	3 – Sometimes effective

2 – Just satisfactorily

М	Microsoft Forms	
	1– Generally ineffective	
	0– Very poor communication	
12	The teacher's approach to teaching can best be described as	*
	4– Excellent	
	3 – Very good	
	2 – Good	
	1 – Fair	
	0– Poor	
13	Fairness of the internal evaluation process by the teachers. *	
	4 – Always fair	
	3 – Usually fair	
	2 – Sometimes unfair	
	1 – Usually unfair	
	0– Unfair	
14	. Was your performance in assignments discussed with you? *	
	4 – Every time	
	3 – Usually	
	. 2 – Occasionally/Sometimes	
	1 – Rarely	

O- Never

field visit opportunities for students. *
4 – Regularly
3 – Often
2 – Sometimes
1 – Rarely
O- Never
16. The teaching and mentoring process in your institution facilitates you is cognitive, social and emotional growth. *
4 – Significantly
3 – Very well
2 – Moderately
1 – Marginally
O- Not at all
17. The institution provides multiple opportunities to learn and grow. *
4 – Strongly agree
3 – Agree
2 – Neutral
1 – Disagree
O- Strongly disagree

18. Teachers inform you about your expected competencies, course outcomes and programme outcomes *
4 – Every time
3 – Usually
2– Occasionally/Sometimes
1 – Rarely
0– Never
19. Your mentor does a necessary follow-up with an assigned task to you. *
4 – Every time
3 – Usually
2 – Occasionally/Sometimes
1 – Rarely
○ 0 – I don't have a mentor
20. The teachers illustrate the concepts through examples and applications. *
4 – Every time
3 – Usually
2 – Occasionally/Sometimes
1– Rarely
0 – Never

21	.The teachers identify your strengths and encourage you with providing right level of challenges. *
	4 – Fully
	3 – Reasonably
	2 – Partially
	1 – Slightly
	O– Unable to
22.	. Teachers are able to identify your weaknesses and help you to overcome them. *
	4 − Every time
	3 – Usually
	2 – Occasionally/Sometimes
	1 – Rarely
	○ 0 – Never
	The institution makes effort to engage students in the monitoring, review and continuous quality improvement of the teaching learning process. *
	4 – Strongly agre
	3 – Agree
	2 – Neutra
	1 – Disagree
	0 – Strongly disagree

2	The institute/ teachers use student centric methods, such as experiential learning, participative learning and problem solving methodologies for enhancing learning experiences. *
	4 – To a great extent
	3 – Moderate
	2 – Some what
	1 – Very little
	0 – Not at all
į	. Teachers encourage you to participate in extracurricular activities. *
	4 – Strongly agree
	3 – Agree
	2 – Neutral
	1 – Disagree
	0 – Strongly disagree
	5. Efforts are made by the institute/ teachers to inculcate soft skills, life skills and employability skills to make you ready for the world of work. *
	4 – To a great extent
	3 – Moderate
	2 – Some what
	1 – Very little
	0 – Not at all

2	27. What percents etc. while teaching. *	age of teache	rs use ICT tools sucl	h as LCD projecto	or, Multimedia,	
	4 − Above 90	0%				
	3 - 70 - 89%	÷				
	2 - 50 - 69%					
	① 1-30-49%	-				
	0 – Below 29	%				
2	8. The overall gu	alitv of teachi	ng-learning process	s in vour institute	is very good *	
	4 –Strongly a		ng roccost	on your monde	13 very good.	
	3 – Agree					
	2 – Neutral					
	1 – Disagree					
	0 – Strongly	disagree			n .	
2.	9. Give three obs experience in your institut		ggestions to improve	e the overall teac	hing – learning	
	Good					
						-0
		100		2.1	Dar	Principal
Feedback In	chattar	IQAC	co-ordinator	Dean A	cademics	Principal
	ize wide	, C	Moorthy, M.Tech., Ph.D., pordinator pality Assurance Cell	D- D OLIDEO	H BABU, M.E., M.B.A. san (Academic Cou of Endineering and Teef	Islas (ilc)
https://forms.office.	com/Pages/DesignPage.	VAMADA I Collogo	of Engineering and Technology		BURNARYOUS) 19 19	LA LL S LL S ON D
		S.P.G.C. Nag	(Aigior offices) PotCom&route=5 a Nadar - C. Nagammal Campus ar, K. Vellakulam - 625 701 ir VIRUDHUNAGAR)	S.P.G.C. Nagar (Near V	r, K. Veilaklijanidilija IRUDHUNACHRIJ.VI	K. 7819KUIAM - 625 701. RUDHUNAGAR).

D. R. SURESH BASU, M.E. M.B.A. O. D. P. Professor & Phage.

2.P.G. (2. despect of the parties of

Ox. I. Clanesh Minorthy, M. Tech. Ph.D.
Coordinator
Informal Qualify Assurance Cell
VANARAL Cales of Expinently and Technology
(Althoremous)
S.P.G. Chilambers Health C. Negamusi Cansus
8.P.G. C. Nega, K. Vellakulan - N.S. 701
( Heal VIRUDHUNACAR)

<	Responden		0.	2:40
•	1241	BASIL TAMIL SELVAN.E(CS)	<b>V</b>	o comple
1 Pi	ease confir	m this is the first and only time y	you answer this su	0/0V *
	Yes	The this is the mot and only time y	od driswer tris su	vey
	No			
2.4				
2. A	ge: *			
	18			
***************************************	18			
upoka ka		ne *		
3. Co	ollege Nam			
3. Co	ollege Nam	ne * ge of engineering and technology		
3. Co	ollege Nam Kamaraj colle	ge of engineering and technology		
3. Co	ollege Nam	ge of engineering and technology		
3. Co	ollege Nam Kamaraj colle	ge of engineering and technology		
3. Cd	ollege Nam Kamaraj colle epartment	ge of engineering and technology		
3. Cc	ollege Nam Kamaraj colle epartment	ge of engineering and technology		

Bio Technology

Civil Engineering	
Mechanical Engineering	
Mechatronics Engineering	
AI & DS	
5. Year *	
( ) I year	
II year	
III year	
O IV year	
6. Gender: *	
Female	
Male	
Transgender	
7. What degree program are you pursu	uing now? *
Bachelor's	
Master's	
Doctorate	
Other	

8. What subject area are you currently pursuing?(Choose Professional for Engineering) \*

11.

3 – Sometimes effective

2 – Just satisfactorily

PM		Microsoft Forms
		Commerce
		Science
		Professional
		Other
9	. Ho	w much of the syllabus was covered in the class? *
		4 – 85 to 100%
		3 – 70 to 84%
	0	2 – 55 to 69%
	0	1– 30 to 54%
		0 –Below 30%
10	. Hov	v well did the teachers prepare for the classes? *
		4 –Thoroughly
		3 – Satisfactorily
		2 – Poorly
	0	1 – Indifferently
	0	0 – Won't teach at all
11.	Hov	well were the teachers able to communicate? *
	( )	4 – Always effective

., 2.47 [10]	1 Caparally in affective	MICIOSOIL FOITIS	
	1– Generally ineffective		
	0- Very poor communication		
12	.The teacher's approach to tea	china can hest he descri	ihed as *
1 6		ening can best be descri	ibca as
	4– Excellent		
	3 – Very good		
	2 – Good		
	1 – Fair		
	0– Poor		
13	. Fairness of the internal evalua	tion process by the teac	hers. *
	4 – Always fair		
	3 – Usually fair		
	2 – Sometimes unfair		
	1 – Usually unfair		
	0– Unfair		
14	. Was your performance in assi	gnments discussed with	you? *
	4 – Every time		
	3 – Usually		
	2 – Occasionally/Sometimes		
	1 – Rarely		

0- Never

15	. The institute takes active interest in promoting internship, student exchange, field visit opportunities for students. *
	4 – Regularly
	3 – Often
	2 – Sometimes
	1 – Rarely
	0– Never
16.	The teaching and mentoring process in your institution facilitates you in cognitive, social and emotional growth. *  4 – Significantly  3 – Very well  2 – Moderately  1 – Marginally  0 – Not at all
17.	The institution provides multiple opportunities to learn and grow. *
	<ul><li>4 – Strongly agree</li></ul>
	3 − Agree
	2 – Neutral
	1 – Disagree
	O– Strongly disagree

18. Teachers inform you about your expected competencies, course outcomes and programme outcomes *
4 – Every time
3 – Usually
2– Occasionally/Sometimes
1 – Rarely
0– Never
19. Your mentor does a necessary follow-up with an assigned task to you. *
4 – Every time
3 – Usually
2 – Occasionally/Sometimes
1 – Rarely
○ 0 − I don't have a mentor
20. The teachers illustrate the concepts through examples and applications. *
4 – Every time
3 – Usually
2 – Occasionally/Sometimes
1— Rarely
0 – Never

21	The teachers identify your strengths and encourage you with providing right level of challenges. *
	4 – Fully
	3 – Reasonably
	2 – Partially
	1 – Slightly
	0– Unable to
22	. Teachers are able to identify your weaknesses and help you to overcome them.
	4 – Every time
	3 – Usually
	2 – Occasionally/Sometimes
	1 – Rarely
	○ 0 – Never
23.	The institution makes effort to engage students in the monitoring, review and continuous quality improvement of the teaching learning process. *
	4 – Strongly agre
	3 – Agree
	2 – Neutra
	1 – Disagree
	0 – Strongly disagree

M	Microsoft Forms
24.	The institute/ teachers use student centric methods, such as experiential learning, participative learning and problem solving methodologies for enhancing learning experiences. *
	4 – To a great extent
	3 – Moderate
	2 – Some what
	1 – Very little
	0 – Not at all
25	. Teachers encourage you to participate in extracurricular activities. *
	4 – Strongly agree
	3 – Agree
	2 – Neutral
	1 – Disagree
	0 – Strongly disagree
26	Efforts are made by the institute/ teachers to inculcate soft skills, life skills and employability skills to make you ready for the world of work. *
	4 – To a great extent
	3 – Moderate
	2 – Some what
	1 – Very little

0 – Not at all

27. What percentage of teachers use ICT tools such as LCD projector, Multimedia,

	etc. while eaching. *	
	● 4 – Above 90%	
	3 - 70 - 89%	
	2-50-69%	
	1-30-49%	
	0 – Below 29%	
28. TI	he overall quality of teaching-learning process in your institute is very good. *	
	4 –Strongly agree	
	3 – Agree	
6	2 – Neutral	
	1 – Disagree	
	0 – Strongly disagree	
ex	ive three observation / suggestions to improve the overall teaching – learning sperience your institution.	
	Very good infrastructure and good environment for exploring new things and learning	
Sone Feedback In_ch	TO THE COLLEGE OF THE PARTY OF	neipal
	Dr. I. Ganesh Moorthy, M.Tech., Ph.D., Coordinator Internal Quality Assurance Cell  KAMARAJ College of Engineering and Technology  KAMARAJ College of Engineering and Technology  KAMARAJ College of Engineering and Technology	c)
	S.P.G. Chidambara Nadar - C. Nagammal Campus S.P.G. Chidambara Nadar - C. Nagammal Campus Gar, K. Vellakulam - 625 701 (Near VIRUDHUNAGAR).	diylamma P (Pampus, Iam - 625 701. IGAR).

Copensol basesper and for a supersolation of the control of the co

All Comments of the Comment of the C

Mari Die Nasalika in Albert - Gregor Bernstein in Brown in

36	JEGATHEESWARI.T	<u> </u>	01:44 Time to complete
lease confir	m this is the first and c	only time you ans	swer this survey *
Yes			
) No			
ge: *			
20			
ollege Name	÷ *		
	e * ne of engineering and techn	ology	
***************************************		oology	
Kamaraj colleg	e of engineering and techn	oology	
Kamaraj colleg	e of engineering and techn	oology	
Kamaraj colleg epartment *	e of engineering and techn	oology	
Kamaraj colleg epartment * CSE ECE	e of engineering and techn	oology	
Kamaraj colleg epartment * CSE ECE EIE	e of engineering and techn	pology	
Kamaraj college epartment * CSE ECE EIE	e of engineering and techn	oology	
Kamaraj college epartment * CSE ECE EIE EEE	ne of engineering and techn	pology	
Kamaraj collegepartment *  CSE  ECE  EIE	ne of engineering and techn	nology	

8. What subject area are you currently pursuing?(Choose Professional for Engineering)  $^{\ast}$ 

Arts

Other

Commerce	Clodent Galisiaction Survey (E
Science	
Professional	
Other	
9. How much of the syllabus	s was covered in the class?
4 – 85 to 100%	and severed in the class.
3 – 70 to 84%	
2 – 55 to 69%	
1– 30 to 54%	
○ 0 –Below 30%	
10. How well did the teachers	prepare for the classes? *
4 –Thoroughly	
3 – Satisfactorily	
2 – Poorly	
1 – Indifferently	
0 – Won't teach at all	
11. How well were the teachers	s able to communicate? *
4 – Always effective	
3 – Sometimes effective	

2 – Just satisfactorily

1– Generally ineffective

O Very poor communication

12. The teacher's approach t	o teaching can	$_{ m 1}$ best be described as $^*$
------------------------------	----------------	-------------------------------------

4- Excellent

3 – Very good

2 - Good

1 – Fair

O-Poor

## 13. Fairness of the internal evaluation process by the teachers. \*

4 – Always fair

3 – Usually fair

2 – Sometimes unfair

1 – Usually unfair

O- Unfair

## 14. Was your performance in assignments discussed with you? \*

4 – Every time

3 – Usually

2 – Occasionally/Sometimes

1 – Rarely

0- Never

15.	The institute takes active interest in promoting internship, student exchange, field visit opportunities for students. *
	<ul><li>4 – Regularly</li></ul>
	3 – Often
	2 – Sometimes
	1 – Rarely
	0– Never
(	The teaching and mentoring process in your institution facilitates you in cognitive, social and emotional growth. *
(	● 4 – Significantly
(	3 – Very well
(	2 – Moderately
(	1 – Marginally
(	0- Not at all
17. T	he institution provides multiple opportunities to learn and grow. *
(	4 – Strongly agree
(	3 – Agree
(	2 – Neutral
	1 – Disagree
(	0– Strongly disagree

18.	Teachers inform you about your expected competencies, course outcomes and programme outcomes *
	4 – Every time
	3 – Usually
	2– Occasionally/Sometimes
	1 – Rarely
	O- Never
19	. Your mentor does a necessary follow-up with an assigned task to you. *
	4 − Every time
	3 – Usually
	2 – Occasionally/Sometimes
	1 – Rarely
	○ 0 – I don't have a mentor
2	0. The teachers illustrate the concepts through examples and applications. *
	4 – Every time
	3 – Usually
	2 – Occasionally/Sometimes
	1– Rarely
	0 – Never

2	1. The teachers identify your strengths and encourage you with providing right level of challenges. *
	4 – Fully
	3 – Reasonably
	2 – Partially
	1 – Slightly
	O– Unable to
22	. Teachers are able to identify your weaknesses and help you to overcome them *
	4 – Every time
	3 – Usually
	2 – Occasionally/Sometimes
	1 – Rarely
	<ul><li>○ 0 – Never</li></ul>
	The institution makes effort to engage students in the monitoring, review and continuous quality improvement of the teaching learning process. *
400	<ul><li>● 4 – Strongly agre</li></ul>
400	3 – Agree
	2 – Neutra
Contract of the Contract of th	1 – Disagree
	0 – Strongly disagree
	v v

24. The institute/ teachers use student centric methods, such learning, participative learning and problem solving methodologies for enhancing experiences. *	
4 – To a great extent	
3 – Moderate	
2 – Some what	
1 – Very little	
0 – Not at all	
25. Teachers encourage you to participate in extracurricular a	ctivities. *
4 – Strongly agree	
3 – Agree	
2 – Neutral	
1 – Disagree	
0 – Strongly disagree	
26. Efforts are made by the institute/ teachers to inculcate so employability skills to make you ready for the world of work. *	oft skills, life skills and
4 − To a great extent	
3 – Moderate	
2 – Some what	
1 – Very little	
O – Not at all	

	27. What percentage of teachers use ICT tools such as LCD projector, Multimedia, etc. while teaching. *
	4 – Above 90%
	3-70-89%
	2-50-69%
	1-30-49%
	○ 0 – Below 29%
	28. The overall quality of teaching-learning process in your institute is very good. *
	4 –Strongly agree
	3 – Agree
	② 2 – Neutral
	1 – Disagree
	0 – Strongly disagree
	29. Give three observation / suggestions to improve the overall teaching – learning experience in your institution.
	Best college
Burse	Dear Academics Principal
Feadback Dr	Dr. I. Ganesh Moorthy, M.Tech., Ph.DDr. R. SURESH BABU, M.E., M.B.A. Ph.D., Professor & Dean (Academic Courses)  Internal Quality Assurance Cell  KAMARA I College of Engineering and Technology  KAMARA I College of Engineering and Technology
	e.com/Pages/DesignPage.aspx?lang=en-US&origin=OfficeDotCom&route=Start#Analysis=true&Formud=Gotimuvzx.locsxsExt*px:miual Cagraus,  S.P.G. Chidambara Nadar - C. Nagammal Campus S.P.G.C. Nagam, K. Vellakulam - 625 701.  S.P.G.C. Nagar, K. Vellakulam - 625 701.  (Near VIRUDHUNAGAR).  (Near VIRUDHUNAGAR).

1.042

	Responden	*		02.50
<	276	RAHUL KRISHNAN.K	~	02:50 Time to complet
				and the state of the talk
1. Pl	ease confir	m this is the first and only time	you answe	r this survey *
(	Yes			
(	No			
2. A	ge: *			
· · · · · · · · · · · · · · · · · · ·				
	71			
	21			
000000000000000000000000000000000000000	21			
and a second	21 ollege Nam	e *		
3. Co	ollege Nam			
3. Co	ollege Nam	e * ge of engineering and technology		
3. Co	ollege Namo Kamaraj colleg	ge of engineering and technology		
3. Co	ollege Nam	ge of engineering and technology		
3. Co	ollege Namo Kamaraj colleg	ge of engineering and technology		
3. Cc	ollege Name Kamaraj colleg	ge of engineering and technology		
33. Cc	ollege Name Kamaraj colleg epartment *	ge of engineering and technology		

Bio Technology

	Civil Engineering
	Mechanical Engineering
	Mechatronics Engineering
	AI & DS
5. Yea	ar *
( - 3	I year
	II year
	III year
	IV year
6. Ge	nder: *
	Female
	Male
	Transgender
7. W	hat degree program are you pursuing now? *
	Bachelor's
0	Master's
	MPhil
	Doctorate
	Other

8. What subject area are you currently pursuing?(Choose Professional for Engineering) \*

	Arts	Microsoft Forms
()	Commerce	
0	Science	
	Professional	
	Other	
9. Ho	w much of the syllabus was covered in	the class? *
0	4 – 85 to 100%	
0	3 – 70 to 84%	

10. How well did the teachers prepare for the classes? \*

4 –Thoroughly

2 - 55 to 69%

1-30 to 54%

0 -Below 30%

- 3 Satisfactorily
- 2 Poorly
- 1 Indifferently
- 0 Won't teach at all

11. How well were the teachers able to communicate? \*

- 4 − Always effective
- 3 Sometimes effective
- 2 Just satisfactorily

1– Generally ineffective
0– Very poor communication

12. The teacher's approach to teaching can best be described as \*

- 4- Excellent
- 3 Very good
- 2 Good
- 1 Fair
  - 0-Poor

13. Fairness of the internal evaluation process by the teachers. \*

- 4 Always fair
- 3 Usually fair
  - 2 Sometimes unfair
- 1 Usually unfair
- 0- Unfair

14. Was your performance in assignments discussed with you? \*

- 4 Every time
- 3 Usually
  - 2 Occasionally/Sometimes
- 1 Rarely
- O- Never

15. The institute takes active interest in promoting internship, student exchange field visit opportunities for students. *	3,
4 – Regularly	
3 – Often	
2 – Sometimes	
1 – Rarely	
O– Never	
16. The teaching and mentoring process in your institution facilitates you in cognitive, social and emotional growth. *	
4 – Significantly	
3 – Very well	
2 – Moderately	
1 – Marginally	
O— Not at all	
7. The institution provides multiple opportunities to learn and grow. *	
4 – Strongly agree	
( ) 3 – Agree	
2 – Neutral	
1 – Disagree	
O– Strongly disagree	

18. Teachers inform you about your expected competencies, course outcomes and programme outcomes *
4 – Every time
3 – Usually
2– Occasionally/Sometimes
1 – Rarely
O– Never
19. Your mentor does a necessary follow-up with an assigned task to you. *
4 – Every time
3 – Usually
2 – Occasionally/Sometimes
1 – Rarely
0 – I don't have a mentor
20. The teachers illustrate the concepts through examples and applications. *
4 – Every time
3 – Usually
2 – Occasionally/Sometimes
1– Rarely
0 – Never

21. The teachers identify your strengths and encourage you with providing right level of challenges. *
4 – Fully
3 – Reasonably
2 – Partially
1 – Slightly
0– Unable to
22. Teachers are able to identify your weaknesses and help you to overcome them
4 – Every time
∃ – Usually
2 – Occasionally/Sometimes
1 – Rarely
○ 0 – Never
23. The institution makes effort to engage students in the monitoring, review and continuous quality improvement of the teaching learning process. *
4 – Strongly agre
3 – Agree
2 – Neutra
1 – Disagree
0 – Strongly disagree

IVI	Middelita
24.	The institute/ teachers use student centric methods, such as experiential learning, participative learning and problem solving methodologies for enhancing learning experiences. *
	4 – To a great extent
	3 – Moderate
	2 – Some what
	1 – Very little
	0 – Not at all
25	. Teachers encourage you to participate in extracurricular activities. *
	4 – Strongly agree
	3 – Agree
	2 – Neutral
	1 – Disagree
	0 – Strongly disagree
26	5. Efforts are made by the institute/ teachers to inculcate soft skills, life skills and employability skills to make you ready for the world of work. *
	4 – To a great extent
	3 – Moderate
	2 – Some what
	1 – Very little
	0 – Not at all

27. What p etc. whi teachin		CT tools such as LC	D projector, Multim	iedia,
4 - A	Above 90%			
3-7	0 – 89%			
2 - 5	0 – 69%			
① 1-3	0 – 49%			
○ 0 - B	elow 29%			
28. The over	rall quality of teaching-lear	ning process in your	· institute is very go	od. *
	ongly agree			
3 - Ag	gree			
() 2 - Ne	eutral			
○ 1 – Di	sagree			
○ 0 – Str	ongly disagree			ž.
29. Give thre experienc in your in		s to improve the ove	erall teaching – lear	ning
Good tea	ching			
			A 4	

Feedback In-charge

DOAC Coordinator

Dean Academics

Porincipal

Dr. I. Ganesh Moorthy, M.Tech., Ph.D.Dr. R. SURESH BABU, M.E., M.B.A., S. SENTHIL, M.E., Ph.D.

Coordinator
Professor & Dean (Academic Courses) RINCIPAL (i/c)
Internal Quality Assurance Cell
KAMARAJ College of Engineering and Technology

https://forms.office.com/Pages/DesignPage.aspx3langTen-US&crigin\_HofficeData Technology

Autonomous)

| Namakaj College of Engineering and Technology
| Start#Analysis=(true&Forous) = GdImJvzxJ0C5xSetTpXmii) | 9/9
| S.P.G. Chidambara Nadar - C. Nagammal Campus, | Nadar - C. Na

S.P.G. Chidambara Nadar - C. Nagammal Campu S.P.G.C. Nagar, K. Vellakulam - 625 701.

S.P.G.C. Nagar, K. Vellakulam - 625 701

(Near VIRUDHUNAGAR). (Near VIRUDHUNAGAR).

Dr. I. Garesh Moorthy, Mirys, Pr. D. P. SURECE EASU, ME. M.B.A.Ph.D.,
Coordinator
Internal Quality Assurance Cell. Milkely Mirys of Contests and Exhapter
KAMARAJ Cokaje of Engineering and Technology
KAMARAJ Cokaje of Engineering and Technology
S.P.O. Chidanaka Canada Canada Canada Canada Canada Canada Nacional Assar Canada Canada Canada Nacional Mirys Canada Canad

	Respondent	,			4
<	1031	ESSAKI ANANI	D.R(MT)	~ ]	13:41 Time to comple
1. P	lease confirr	n this is the first	t and only tim	e you answ	er this survey *
(	Yes				
(	No				
*.					
2. A	ge: *				
Total consistence of the constitution of the c	20				
00000	20 ollege Name	*			
3. Co	ollege Name	* e of engineering ar	nd technology		
3. Co	ollege Name		nd technology		
3. Co	ollege Name		nd technology		
3. Co	ollege Name Kamaraj collego epartment *		nd technology		
3. Ccc 4. De	ollege Name Kamaraj collego epartment *		nd technology		
33. Ccc	ollege Name Kamaraj college epartment *		nd technology		

Bio Technology

Civil Engineering	
Mechanical Engineering	
Mechatronics Engineering	
AI & DS	
5. Year *	
( ) I year	
Il year	
(F) III year	
IV year	
6. Gender: *	
Female	
Male	
Transgender	
7. What degree program are you pursuing now? *	
Bachelor's	
( ) Master's	
MPhil	
Opoctorate	
Other	

8. What subject area are you currently pursuing?(Choose Professional for Engineering) \*

9

( Arts	5			Microsof	t Forms
( ) Con	nmerce				
Scie	nce				
Prof	essional				
( ) Oth	er				
How m	uch of the :	syllabus was	s covered i	in the cla	ıss? *
4 - 8	35 to 100%				
○ 3-7	0 to 84%				
○ 2-5	5 to 69%				
() 1– 30	) to 54%				
○ 0 –Ве	elow 30%				
How we	II did the te	eachers prep	pare for th	e classes	? *

10.

- 4 –Thoroughly
- 3 Satisfactorily
- 2 Poorly
- 1 Indifferently
- 0 Won't teach at all

11. How well were the teachers able to communicate? \*

- 4 Always effective
- 3 Sometimes effective
- 2 Just satisfactorily

- 1– Generally ineffective
- 0- Very poor communication
- 12. The teacher's approach to teaching can best be described as \*
  - 4- Excellent
    - 3 Very good
    - 2 Good
  - 1 Fair
  - O-Poor
- 13. Fairness of the internal evaluation process by the teachers. \*
  - 4 Always fair
  - 3 Usually fair
  - 2 Sometimes unfair
  - 1 Usually unfair
    - 0- Unfair
- 14. Was your performance in assignments discussed with you? \*
  - 4 Every time
  - 3 Usually
  - 2 Occasionally/Sometimes
  - 1 Rarely
    - 0- Never

15	The institute takes active interest in promoting internship, student exchange, field visit opportunities for students. *
	<ul><li>4 – Regularly</li></ul>
	3 – Often
	2 – Sometimes
	1 – Rarely
	O- Never
16.	The teaching and mentoring process in your institution facilitates you in cognitive, social and emotional growth. *
	● 4 – Significantly
	3 – Very well
	2 – Moderately
	1 – Marginally
	0– Not at all
17.	The institution provides multiple opportunities to learn and grow. *
	4 – Strongly agree
	3 – Agree
	2 – Neutral
	1 – Disagree
	0- Strongly disagree

programme	pected competencies, course outcomes and
outcomes *	
4 – Every time	
3 – Usually	
2– Occasionally/Sometimes	
1 – Rarely	
0– Never	
19. Your mentor does a necessary follo	ow-up with an assigned task to you. *
4 – Every time	
3 – Usually	
2 – Occasionally/Sometimes	
1 – Rarely	
0 – I don't have a mentor	
20. The teachers illustrate the concept	s through examples and applications. *
4 – Every time	
3 – Usually	
2 – Occasionally/Sometimes	
1– Rarely	
0 – Never	

21. The teachers identify your strengths and encourage you level of challenges. *	with providir	ng right
4 – Fully		
3 – Reasonably		
2 – Partially		
1 – Slightly		
O– Unable to		
22. Teachers are able to identify your weaknesses and help your	ou to overcor	ne them
4 – Every time		
3 – Usually		
2 – Occasionally/Sometimes		
1 – Rarely		
○ 0 – Never		
23. The institution makes effort to engage students in the mor continuous quality improvement of the teaching learning process. *	nitoring, revie	ew and
<ul><li>4 – Strongly agre</li></ul>		
3 – Agree		2 2 W
2 – Neutra		
1 – Disagree		
0 – Strongly disagree		

Λ	MICIOSOIL FOITH		
24. The institute/ teachers use s learning, participative			
learning and problem solvin experiences. *	ig methodologies for en	hancing learning	
● 4 – To a great extent			
3 – Moderate			
2 – Some what			
1 – Very little			
0 – Not at all			
25. Teachers encourage you to	participate in extracurrio	cular activities. *	
<ul><li>4 – Strongly agree</li></ul>			
3 – Agree			
2 – Neutral			
1 – Disagree			
0 – Strongly disagree			
26. Efforts are made by the ins employability skills to make you ready fo		cate soft skills, life skills and	t
4 – To a great extent			
3 – Moderate			
2 – Some what			
1 – Very little			
0 – Not at all			

2	27. What percentage of teachers use ICT to etc. while teaching. *	ols such as	s LCD projecto	or, Multim	edia,
	4 – Above 90%				
	3 – 70 – 89%				
	2 - 50 - 69%				
	1-30-49%				
	0 – Below 29%				
28.	3. The overall quality of teaching-learning p	process in	your institute	is very god	od. *
	4 –Strongly agree				
	3 – Agree				
	2 – Neutral				
	1 – Disagree				
	0 – Strongly disagree				

29. Give three observation / suggestions to improve the overall teaching – learning experience in your institution.

Super learning

Feadback Dn-charge

DOAC co-ordinator

Dr. I. Ganesh Moorthy, M.Tech., Ph.D. Coordinator

Internal Quality Assurance Cell

https://forms.office.com/Pages/DesignPage:aspx?lang=en-DS&origin=OfficeDotCom&route=Start#Analysis=true&Formediccular 2005 Sett 6x4mgammas/sampus,

S.P.G. Chidambara Nadar - C. Nagammal Campus S.P.G.C. Nagar, K. Vellakulam - 625 701 (Near VIRUDHUNAGAR)

Dean Academics

Professor & Dean (Academic Courses) IPAL (iic)
KAMARAJ College of Engineering and Technology

S.P.G.C. Nagar, K. Vellakulam - 625 701. Vellakulam - 625 701. (Near VIRUDHUNAGAR), Near VIRUDHUNAGAR).

Do R. SURESH BARU, ME, MBA,FND., Professor & Dean (Academic Couvepe) CANGAI Calogo at Engineering and Bahnelegy

27.0 Cr 1990 C

THE RESIDENCE OF THE STATE OF

			Gtddeat 6al			,	
F	despondent						
<	1121	SATHEES	H KUMAR.S		~	Time to	:04 complete
1. Plea	se confirr	n this is the	e first and	only time	you answ	er this surv	ey *
	⁄es						
() [	No						
2. Age:	*						
24					***************************************		Account to the contract of the
3. Colle	ge Name	*					
KAN	MARAJ COLI	LEGE OF ENG	INEERING AI	ND TECHNO	LOGY		
4. Depa	rtment *						
() c	SE						
( ) EC	CE						
() EII							

Information Technology

Bio Technology

Civil Engineering	
Mechanical Engineer	ring
Mechatronics Engine	eering
AI & DS	
5. Year *	
○ I year	
Il year	
III year	
N year	
6. Gender: *	
6. Gender: *	
Female	
Female  Male	
Female  Male  Transgender	am are you pursuing now? *
Female  Male  Transgender	am are you pursuing now? *
Female  Male  Transgender  7. What degree progr	am are you pursuing now? *
Female  Male  Transgender  7. What degree progr	am are you pursuing now? *
Female  Male  Transgender  7. What degree progr  Bachelor's  Master's	am are you pursuing now? *

8. What subject area are you currently pursuing?(Choose Professional for Engineering) \*

		Micros
	Arts	
	Commerce .	
	Science	
0	Professional	
()	Other	

9. How much of the syllabus was covered in the class? \*

- 4 85 to 100%
- 3 70 to 84%
- 2 55 to 69%
- 1-30 to 54%
- 0 -Below 30%

10. How well did the teachers prepare for the classes? \*

- 4 –Thoroughly
- 3 Satisfactorily
- 2 Poorly
- 1 Indifferently
- 0 Won't teach at all

11. How well were the teachers able to communicate? \*

- 4 Always effective
- 3 Sometimes effective
- 2 Just satisfactorily

- 1– Generally ineffective 0- Very poor communication
- 12. The teacher's approach to teaching can best be described as \*
  - 4- Excellent
  - 3 Very good
  - 2 Good
    - 1 Fair
    - 0- Poor
- 13. Fairness of the internal evaluation process by the teachers. \*
  - 4 Always fair
  - 3 Usually fair
  - 2 Sometimes unfair
  - 1 Usually unfair
    - 0- Unfair
- 14. Was your performance in assignments discussed with you? \*
  - 4 Every time
  - 3 Usually
  - 2 Occasionally/Sometimes
  - 1 Rarely
  - 0- Never

15	The institute takes active interest in promoting internship, student exchange, field visit opportunities for students. *
	● 4 – Regularly
	3 – Often
	2 – Sometimes
	1 – Rarely
	0– Never
16.	The teaching and mentoring process in your institution facilitates you in cognitive, social and emotional growth. *
	4 – Significantly
	3 – Very well
	2 – Moderately
	1 – Marginally
	0- Not at all
17.	The institution provides multiple opportunities to learn and grow. *
	4 – Strongly agree
	3 – Agree
	2 – Neutral
4	1 – Disagree
	0– Strongly disagree

18.	Teachers inform you about your expected competencies, course outcomes and programme outcomes *
	4 – Every time
	3 – Usually
	2– Occasionally/Sometimes
	1 – Rarely
	0– Never
19	. Your mentor does a necessary follow-up with an assigned task to you. *
	4 – Every time
	3 – Usually
	2 – Occasionally/Sometimes
	1 – Rarely
	0 – I don't have a mentor
20	The teachers illustrate the concepts through examples and applications. *
	4 – Every time
	3 – Usually
	2 – Occasionally/Sometimes
	1– Rarely
	0 – Never

21	The teachers identify your strengths and encourage you with providing right level of challenges. *
	4 – Fully
	3 – Reasonably
	2 – Partially
	1 – Slightly
	O– Unable to
22.	Teachers are able to identify your weaknesses and help you to overcome them. *
	■ 4 – Every time
	3 – Usually
	2 – Occasionally/Sometimes
	1 – Rarely
	0 – Never
,	he institution makes effort to engage students in the monitoring, review and ontinuous quality improvement of the teaching learning process. *
	4 – Strongly agre
(	3 – Agree
(	2 – Neutra
	1 – Disagree
(	0 – Strongly disagree

M	Microsoft Forms
24.	The institute/ teachers use student centric methods, such as experiential learning, participative
	learning and problem solving methodologies for enhancing learning experiences. *
	4 – To a great extent
	3 – Moderate
	2 – Some what
	1 – Very little
	0 – Not at all
25	5. Teachers encourage you to participate in extracurricular activities. *
	4 – Strongly agree
	3 – Agree
	2 – Neutral
	1 – Disagree
	0 – Strongly disagree
2	6. Efforts are made by the institute/ teachers to inculcate soft skills, life skills and employability skills to make you ready for the world of work. *
	4 – To a great extent
	3 – Moderate
	2 – Some what
	1 – Very little
	0 – Not at all

etc. while teaching. \*

27. What percentage of teachers use ICT tools such as LCD projector, Multimedia,

- P	<ul><li>4 – Above 90%</li></ul>
	2-50-69%
	① 1-30-49%
	○ 0 – Below 29%
	28. The overall quality of teaching-learning process in your institute is very good. *
	∅ 4 –Strongly agree
	3 – Agree
	2 – Neutral
	1 – Disagree
	0 – Strongly disagree
	29. Give three observation / suggestions to improve the overall teaching – learning experience in your institution.
	Good
Blorate	n.s-san
Feedback In	charge Dear Academics Principal
	Dr. I. Ganesh Moorthy, MTech, Ph.D.Dr. R. SURESH BABU, M.E., M.B.A.Ph.D., PRINCIPAL (i/c)  Coordinator  Professor & Dean (Academic Courses) college of Engineering and Technology  (AMARA I College of Engineering and Technology
	S.P.G. Chidambara Nadar - C. Nagammal Campus S.P.G. Chidambara Nad
	(Near VIRUDHUNAGAR)

		otr6alásfacti28af6en	i voyori baxeai i ai	
Respond	dent			
<b>4</b> 05	VISHWANATH.	A	<b>~</b>	05:42 Fime to complete
1. Please cor	nfirm this is the first	and only time y	you answer th	nis survey *
Yes				
O No				
2. Age: *				
20				
3. College Na	ame *			
	ame *	d technology		
		d technology		
	ollege of engineering and	d technology		
Kamaraj col	ollege of engineering and	d technology		
Kamaraj col 4. Departmen	ollege of engineering and	d technology		
Kamaraj col  4. Departmen  CSE	ollege of engineering and	d technology		
4. Departmen  CSE  ECE	ollege of engineering and	d technology		

Bio Technology

Civil Engineering				
Mechanical Engineering				
<ul> <li>Mechatronics Engineering</li> </ul>				
AI & DS				
5. Year *				
l year				
( III year				
N year				
6. Gender: *				
6. Gender: *  Female				
Female				
Female  Male				
Female  Male	re you p	oursuir	ng no	w? *
Female  Male  Transgender	re you p	oursuir	ng no	w? *
Female  Male  Transgender  7. What degree program a	re you p	oursuir	ng no	w? *
Female  Male  Transgender  7. What degree program a	re you p	oursuir	ng no	w? *
Female  Male  Transgender  7. What degree program a  Bachelor's  Master's	re you p	oursuir	ng no	w? *

8. What subject area are you currently pursuing?(Choose Professional for Engineering) \*

	Arts
0	Commerce
0	Science
	Professional

Other

9. How much of the syllabus was covered in the class?  $^{\star}$ 

	4	*****	85	to	100%
(3)	3	****	70	to	84%

2	*****	55	to	69%

10. How well did the teachers prepare for the classes? \*

	4	-Thorough	ıly
40.00		9	J

11. How well were the teachers able to communicate? \*

- 4 Always effective
- 3 Sometimes effective
- 2 Just satisfactorily

		Microsoft Fo	orms	
		1– Generally ineffective		
		0- Very poor communication		
12	.The	e teacher's approach to teaching can best be de	escribed as	5 *
	.0	4– Excellent		
		3 – Very good		
		2 – Good		
		1 – Fair		
		0– Poor		
10	Eni	rness of the internal evaluation process by the	teachers *	r
13	. FdI	inless of the internal evaluation process by the	ccaciicis.	
		4 – Always fair		
		3 – Usually fair		
		2 – Sometimes unfair		
		1 – Usually unfair		
		0– Unfair		
14	. Wa	as your performance in assignments discussed	with you?	*
		4 – Every time		
		3 – Usually		
		2 – Occasionally/Sometimes		

1 – Rarely

0- Never

15. The institute takes active interest in promoting internship, student exchange field visit opportunities for students. *
4 – Regularly
○ 3 – Often
2 – Sometimes
1 – Rarely
O- Never
16. The teaching and mentoring process in your institution facilitates you in cognitive, social and emotional growth. *
4 – Significantly
3 – Very well
2 – Moderately
1 – Marginally
0- Not at all
17. The institution provides multiple opportunities to learn and grow. *
○ 4 – Strongly agree
3 – Agree
2 – Neutral
1 – Disagree
O- Strongly disagree

18. Teachers inform you about your expected competencies, course outcomes and programme outcomes *
4 – Every time
3 – Usually
2– Occasionally/Sometimes
1 – Rarely
O– Never
19. Your mentor does a necessary follow-up with an assigned task to you. *
4 – Every time
3 – Usually
2 – Occasionally/Sometimes
1 – Rarely
0 – I don't have a mentor
20. The teachers illustrate the concepts through examples and applications. *
4 – Every time
3 – Usually
2 – Occasionally/Sometimes
1– Rarely
0 – Never

21	l.The teachers identify your strengths and encourage you with level of challenges. *	ı provid	ding righ	nt
	4 – Fully			
	3 – Reasonably			
	2 – Partially			
	1 – Slightly			
	0– Unable to			
22.	. Teachers are able to identify your weaknesses and help you to	o overc	ome the	em.
	3 – Usually			
	2 – Occasionally/Sometimes			
	1 – Rarely			
	0 – Never			
	The institution makes effort to engage students in the monito continuous quality improvement of the teaching learning process. *	ring, re	view and	d
	<ul><li>4 – Strongly agre</li></ul>			
1	3 – Agree			
******	2 – Neutra			
******	1 – Disagree			
(	0 – Strongly disagree			

24. The institute/ teachers use student centric methods, such as experiential learning, participative learning and problem solving methodologies for enhancing learning experiences. *
● 4 – To a great extent
3 – Moderate
2 – Some what
1 – Very little
0 – Not at all
25. Teachers encourage you to participate in extracurricular activities. *
4 – Strongly agree
3 – Agree
2 – Neutral
1 – Disagree
0 – Strongly disagree
26. Efforts are made by the institute/ teachers to inculcate soft skills, life skills and employability skills to make you ready for the world of work. *
3 – Moderate
2 – Some what
1 – Very little
0 – Not at all

Blood

Feedback In-

	27. What percentage of teachers use ICT tools such as LCD projector, Multimedia, etc. while teaching. *
	○ 4 – Above 90%
	3 - 70 - 89%
	2 – 50 – 69%
	① 1-30-49%
	0 – Below 29%
2	8. The overall quality of teaching-learning process in your institute is very good. *
	4 –Strongly agree
	3 – Agree
	2 – Neutral
	1 – Disagree
	○ 0 – Strongly disagree
29	9. Give three observation / suggestions to improve the overall teaching – learning experience
	in your institution.
Jord	Ris - Bar antil
back In-ch	Dean Academics Principal
	Dr. J. Ganesh Moorthy, March, IR.D. Dr. D. GUDEOU DADI.
	Coordinator Prefessor & Dean (Academic Courses) PRINCIPAL (i/c)
https://forms.office.co	Coordinator Internal Quality Assurance Cell  pm/Pages/Dysigh Professor & Dean (Academic Course)  College of Engineering and Technology  Com/Pages/Dysigh Professor & Dean (Academic Course)  College of Engineering and Technology  Com/Pages/Dysigh Professor & Dean (Academic Course)  College of Engineering and Technology  Com/Pages/Dysigh Professor & Dean (Academic Course)  College of Engineering and Technology  Com/Pages/Dysigh Professor & Dean (Academic Course)  College of Engineering and Technology  College of Engineerin
	(Autonomous) (Autonomous) Campus

(Autonomous)
S.P.G. Chidambara Nadar - C. Nagammal Campus,
S.P.G. Chidambara Nadar - C. Nagammal Campus,
S.P.G. Chidambara Nadar - C. Nagammal Campus,
S.P.G. C. Nagar, K. Vellakulam - 625 701
(Near VIRUDHUNAGAR).

(Near VIRUDHUNAGAR). (Near VIRUDHUNAGAR)

Charcelo Magadiny, Mareto, Ph.D., Or. P. SURESH BARU, M.E., M.B.A. Ph.D.,
Charcelonator
Integral Cause Assurance Cell
KARARA Cologo of Engineering and Technology
(Automorphic Causes)
S.P.G. Chidambara Nadar - C. Nagament Cangus
S.P.G. Chidambara Nadar - S.P. Marana Nadar - S.P. Ma

gunnanda a constant general ge		0000
<b>&lt;</b> 212	GOWSALYA.K(BT)	02:26 Time to comple
1 Planca confirm	this is the first and and the	
	this is the first and only tin	me you answer this survey *
Yes		
O No		
2. Age: *		
19		
2.6.11		
3. College Name	X	
Kamaraj college	of engineering and technology	
4. Department *		
4. Department *  CSE  ECE		

Information Technology

Bio Technology

	Civil Engineering
	Mechanical Engineering
	Mechatronics Engineering
	AI & DS
5. Yea	ar *
0	I year
	II year
	III year
	IV year
6. Ge	nder: *
	Female
	Male
0	Transgender
,	
7. WI	nat degree program are you pursuing now? *
	Master's
	MPhil
	Doctorate
	Other

8. What subject area are you currently pursuing?(Choose Professional for Engineering) \*

			Micro	C
0	Arts			
0	Commerce			
(1)	Science			
0	Professional			
0	Other			

9. How much of the syllabus was covered in the class?  $^{\star}$ 

- 4 85 to 100%
- 3 70 to 84%
- 2 55 to 69%
- 1-30 to 54%
- 0 -Below 30%

10. How well did the teachers prepare for the classes? \*

- 4 –Thoroughly
- 3 Satisfactorily
- 2 Poorly
- 1 Indifferently
- 0 Won't teach at all

11. How well were the teachers able to communicate? \*

- 4 Always effective
- 3 Sometimes effective
- 2 Just satisfactorily

1– Generally ineffective
0– Very poor communication
12. The teacher's approach to teaching can best be described as *
4– Excellent
3 – Very good
2 <b>–</b> Good
1 – Fair
O-Poor
13. Fairness of the internal evaluation process by the teachers. *
4 – Always fair
4 – Always fair 3 – Usually fair
3 – Usually fair
3 – Usually fair 2 – Sometimes unfair
3 – Usually fair 2 – Sometimes unfair 1 – Usually unfair
3 – Usually fair 2 – Sometimes unfair 1 – Usually unfair
3 – Usually fair 2 – Sometimes unfair 1 – Usually unfair 0 – Unfair
3 – Usually fair 2 – Sometimes unfair 1 – Usually unfair 0 – Unfair  14. Was your performance in assignments discussed with you? *
3 – Usually fair 2 – Sometimes unfair 1 – Usually unfair 0 – Unfair  14. Was your performance in assignments discussed with you? *
3 – Usually fair 2 – Sometimes unfair 1 – Usually unfair 0 – Unfair  14. Was your performance in assignments discussed with you? * 4 – Every time 3 – Usually

O- Never

15. The institute takes active interest in promoting internship, student exchange field visit opportunities for students. *	e,
4 – Regularly	
3 – Often	
2 – Sometimes	
1 – Rarely	
O- Never	
16. The teaching and mentoring process in your institution facilitates you in cognitive, social and emotional growth. *	
4 – Significantly	
3 – Very well	
2 – Moderately	
1 – Marginally	
O— Not at all	
7. The institution provides multiple opportunities to learn and grow. *	
4 – Strongly agree	
3 – Agree	
2 – Neutral	
1 – Disagree	
O– Strongly disagree	

8.	Teachers inform you about your expected competencies, course outcomes and programme outcomes *
	4 – Every time
	3 – Usually
	2– Occasionally/Sometimes
	1 – Rarely
	0– Never
19	Your mentor does a necessary follow-up with an assigned task to you. *
	○ 4 – Every time
	3 – Usually
	2 – Occasionally/Sometimes
	1 – Rarely
	0 – I don't have a mentor
20	). The teachers illustrate the concepts through examples and applications. *
	4 – Every time
	3 – Usually
	2 – Occasionally/Sometimes
	1– Rarely
	○ 0 – Never

21	The teachers identify your strengths and encourage you with providing right level of challenges. *
	4 – Fully
	3 – Reasonably
	2 – Partially
	1 – Slightly
	O– Unable to
22.	Teachers are able to identify your weaknesses and help you to overcome them *
	4 – Every time
	3 – Usually
	2 – Occasionally/Sometimes
	1 – Rarely
	0 – Never
(	The institution makes effort to engage students in the monitoring, review and continuous quality improvement of the teaching learning process. *
(	<ul><li>4 – Strongly agre</li></ul>
(	3 – Agree
1	2 – Neutra
(	1 – Disagree
(	0 – Strongly disagree

24.	.The institute/ teachers use student centric methods, such learning, participative learning and problem solving methodologies for enhance experiences. *		
	4 – To a great extent		
	3 – Moderate		
	2 – Some what		
	1 – Very little		
	0 – Not at all		
25	5. Teachers encourage you to participate in extracurricular	activities. *	
	4 – Strongly agree		
	3 – Agree		
	2 – Neutral		
	1 – Disagree		
	0 – Strongly disagree		
26	6. Efforts are made by the institute/ teachers to inculcate s employability skills to make you ready for the world of work. *	oft skills, life skil	ls and
	■ 4 – To a great extent		
	3 – Moderate		
	2 – Some what		
	1 – Very little		
	○ 0 – Not at all		

etc. while

27. What percentage of teachers use ICT tools such as LCD projector, Multimedia,

	teaching. *
	○ 4 – Above 90%
	3 - 70 - 89%
	② 2-50-69%
	1 – 30 – 49%
	○ 0 – Below 29%
	29. The execution of the chiral in the chira
	28. The overall quality of teaching-learning process in your institute is very good. *
	4 –Strongly agree
	③ 3 – Agree
	2 – Neutral
	1 – Disagree
	0 – Strongly disagree
	29. Give three observation / suggestions to improve the overall teaching – learning experience in your institution.
	No
	a com attil
Bunc	In-charge Dean Academics Principal
aback 9	n-charge Dr. I. Ganesh Moorthy Mich Ph. D. B. CHOPPOUR PARIL Dr. S. SENTHIL, M.E., Ph.D.
	Coordinator Internal Quality Assurance Cell  Professor & Dean (Academic Courses) of Engineering and Technology
https://forms.offi	ce.com/Pages/DesignPage.aspx?lang=en-US&erigin=officeDorCom&route=Start#Analysis##0e@#066fld=Gdlm.lvzx.l0C5xSEtTpxmii.l
	S.P.G. Chidambara Nadar - C. Nagammal Campus S.P.G. C. Nagar, K. Vellakulam - 625 701 (Near VIRUDHUNAGAR). (Near VIRUDHUNAGAR).

Oh, R. SURESH BAPU, E.C. M.B.A., Ph.D.,
Professor & Dean (Anademic Courses)
SARARA) College of Engliseding and Rethrology
(Astronomy)
5.20. Cridenten Rather C. Regarded Comput.
6.20. Cridenten Rather C. Regarded Comput.
6.20. Cridenten Rather C. Regarded Comput.
6.20. Cridenten Rather C. Regarded Comput.

1 W

B.P.G.C. Mega: % Schrighten under 1911 (Near Visualist August 9) (Near Visualistiches (Near V

	Respondent	t		05.04
<	544	HARIHARAPRABHU.R(EEE)	~	05:31 Time to complete
1. P	lease confir	m this is the first and only	time you answ	er this survey *
(	Yes			
(	) No			
2 A	ge: *			
۵.۸	ge.			
***************************************	19			
3. C	ollege Name	e *		
	Kamarai Colled	ge of Engineering &Technology		
		ge ar angineering externiology		
4. D	epartment *			
C	CSE			
	ECE			
	EIE			

Bio Technology

Civil Engineering	
Mechanical Engineering	
Mechatronics Engineering	
AI & DS	
5. Year *	
l year	
Il year	
○ III year	
O IV year	
6. Gender: *	
Female	
Male	
Transgender	
7. What degree program are you pursuing now? *	
Bachelor's	
Master's	
MPhil	
Doctorate	
Other	

8. What subject area are you currently pursuing?(Choose Professional for Engineering) \*

	Arts			iviicr
	Commerce			
	Science			
0	Professional			
0	Other			

9. How much of the syllabus was covered in the class?  $\star$ 

- 4 85 to 100%
- 3 70 to 84%
- 2 55 to 69%
- 1-30 to 54%
- 0 -Below 30%

10. How well did the teachers prepare for the classes? \*

- 4 –Thoroughly
- 3 Satisfactorily
- 2 Poorly
- 1 Indifferently
- 0 Won't teach at all

11. How well were the teachers able to communicate? \*

- 4 Always effective
- 3 Sometimes effective
- 2 Just satisfactorily

4	Camara	11, ,	inoffo	ctions
-	Genera	HΥ	mene	CHAG

0-	Verv	poor	communication
		La care	

12. The teacher's approach to teaching can best be described as  $^{\star}$ 

- 4- Excellent
- 3 Very good
- 2 Good
- 1 Fair
- 0- Poor

13. Fairness of the internal evaluation process by the teachers. \*

- 4 Always fair
- 3 Usually fair
- 2 Sometimes unfair
- 1 Usually unfair
  - 0- Unfair

14. Was your performance in assignments discussed with you?  $^{\star}$ 

- 4 Every time
- 3 Usually
- 2 Occasionally/Sometimes
- 1 Rarely
- O- Never

15. The institute takes active intere field visit opportunities for students. *	est in promoting internship, student exchange,
4 – Regularly	
3 – Often	
2 – Sometimes	
1 – Rarely	
O– Never	
16. The teaching and mentoring processing cognitive, social and emotional growth. *	ocess in your institution facilitates you in
4 – Significantly	
3 – Very well	
2 – Moderately	
1 – Marginally	
O- Not at all	
17. The institution provides multiple	opportunities to learn and grow. *
4 – Strongly agree	
3 – Agree	
2 – Neutral	
1 – Disagree	
0– Strongly disagree	

8. Teachers inform you about your expected competencies, course outcomes and programme outcomes *
4 – Every time
3 – Usually
2– Occasionally/Sometimes
1 – Rarely
0– Never
19. Your mentor does a necessary follow-up with an assigned task to you. *
4 – Every time
3 – Usually
2 – Occasionally/Sometimes
1 – Rarely
○ 0 – I don't have a mentor
20. The teachers illustrate the concepts through examples and applications. *
4 – Every time
3 – Usually
2 – Occasionally/Sometimes
1– Rarely
0 – Never

2	21. The teachers identify your strength level of challenges. *	hs and encourage you with prov	viding right
	4 – Fully		
	3 – Reasonably		
	2 – Partially		
	1 – Slightly		
	O– Unable to		
22	2. Teachers are able to identify your w	veaknesses and help you to over	come them
	4 – Every time		
	3 – Usually		
	2 – Occasionally/Sometimes		
	1 – Rarely		
	0 – Never		
23.	. The institution makes effort to enga continuous quality improvement of the teaching		eview and
	4 – Strongly agre		
	3 – Agree		
	2 – Neutra		
	1 – Disagree		
	0 – Strongly disagree		

	4. The institute/ teachers use student centric methods, such as experiential learning, participative learning and problem solving methodologies for enhancing learning experiences. *				
	4 – To a great extent				
	3 – Moderate				
	2 – Some what				
	1 – Very little				
	0 – Not at all				
25.	Teachers encourage you to participate in extracurricular activities. *				
	4 – Strongly agree				
	3 – Agree				
	2 – Neutral				
	1 – Disagree				
	0 – Strongly disagree				
26	Efforts are made by the institute/ teachers to inculcate soft skills, life skills and employability skills to make you ready for the world of work. *				
	4 – To a great extent				
	3 – Moderate				
	2 – Some what				
	1 – Very little				
	0 – Not at all				

27 What percentage of teachers use ICT to	ole such as LCD auxi-	atau NA IC
27. What percentage of teachers use ICT too etc. while	ois such as LCD proje	ctor, Multimedia,
teaching. *		
● 4 – Above 90%		
3 - 70 - 89%		

1 - 30 - 49%0 – Below 29%

28. The overall quality of teaching-learning process in your institute is very good. \*

4 –Strongly agree

3 – Agree

2 – Neutral

1 – Disagree

○ 0 – Strongly disagree

29. Give three observation / suggestions to improve the overall teaching – learning experience in your institution.

I will obeserve easily because our staff has more helpful to us for our studies They are always help with them

TOAC co-ordinator

Dr. R. SURESH BABU, M.E., M.B.A., Ph.D.,

Dr. I. Ganesh Moorthy, M.Tech, Ph.D. Professor & Dean (Academic Course) like in the mal Quality Assurance Cell KAMARAJ Cellege of Engineering and Iechnology (Autonomous) line mal Quality Assurance Cell KAMARAJ Cellege of Engineering and Iechnology (Autonomous) S.P.G. Chidambara Nadar - C. Nagammal Campus.

S.P.G.C. Nagar, K. Vellakulam - 625 701

S.P.G. Chidambara Nadar - C. Nagammal Campus,
S.P. Chidambara Nadar - C. Nagammal Campus,
S.P. Chidambara Nadar - C. Nagammal Campus,
S.P. Chidambara - C. Nagammal Campus,
S.P. Chidambara - C. Nagammal Campus,
S.P. Chidambara - C. Nagammal Campus,
S.P. S.P.G. Chidambara Nadar - C. Nagammal Campus S.P.G.C. Nagar, K. Vellakulam - 625 701 (Near VIRUDHUNAGAR). (Near VIRUDHUNAGAR).

(Autonomous)

(Near VIRUDHUNAGAR)

Dis R. SURCESH BARD, M.E., M.E.A. Ph.D.
Professor & Clasm (Acerbanic Coustes)

1 (1919) (Colons of Englanding and Rednelogy

Total State - merevalen in, ration in an a service service in a service service in a service s

	Responden	t			
<	33	CLEMENT WINSON SAMUEL.L	~	02:30	>
				Time to complete	
1. PI	ease confir	m this is the first and only time	you answe	er this survey *	
0	Yes				
	No				
2. Ag	ge: *				
	19				
Ł					
3. Co	llege Name	<u> </u>			
K	Kamaraj Collec	ge of Engineering And Technology			
4. De	partment *				
	CSE				
	ECE				
	EIE				
	EEE				
	Polymer Tech	nnology			
	Information 1	Technology			

Bio Technology

O Civil Engineering

1/25/22, 12:11 PM	Mechanical Engine		dent Satisfaction Survey (Edil	) Microsoft Forms
	Mechatronics Eng			
	AI & DS			
ŗ	. Year *			
	1 year			
	II year			
	III year			
	IV year			
	5. Gender: *			
	Female			
	Male			
	Transgender			
	7. What degree prog	gram are you p	ursuing now? *	
	Bachelor's			
	Master's			
	MPhil			
	Doctorate			
	Other			

8. What subject area are you currently pursuing?(Choose Professional for Engineering) \*

Arts

1 PM	Student Satisfaction Survey (Edi
Commerce	
Science	
Professional	
Other	
9. How much of the syllabus	was covered in the class? *
4 – 85 to 100%	
3 – 70 to 84%	
2 – 55 to 69%	
1– 30 to 54%	
○ 0 –Below 30%	
10. How well did the teachers p	prepare for the classes? *
4 –Thoroughly	
3 – Satisfactorily	
2 – Poorly	
1 – Indifferently	
0 – Won't teach at all	
11. How well were the teachers	able to communicate? *
4 – Always effective	
3 – Sometimes effective	
2 – Just satisfactorily	

1– Generally ineffective

0– Very poor communication

2. The teacher's approach	to teaching can b	est be described as *
---------------------------	-------------------	-----------------------

4- Excellent

3 – Very good

2 - Good

1 – Fair

O-Poor

## 13. Fairness of the internal evaluation process by the teachers. \*

4 – Always fair

3 – Usually fair

2 - Sometimes unfair

1 - Usually unfair

O- Unfair

## 14. Was your performance in assignments discussed with you? \*

4 – Every time

3 – Usually

2 – Occasionally/Sometimes

1 – Rarely

0- Never

15. The institute takes active interest in promoting internship, student exchange, field visit opportunities for students. *
← Regularly
3 – Often
2 – Sometimes
1 – Rarely
O- Never
16. The teaching and mentoring process in your institution facilitates you in cognitive, social and emotional growth. *
← Significantly
3 – Very well
2 – Moderately
1 – Marginally
0– Not at all
17. The institution provides multiple opportunities to learn and grow. *
○ 4 – Strongly agree
3 – Agree
2 – Neutral
1 – Disagree
0– Strongly disagree

18. Teachers inform you about your expected comp programme outcomes *	petencies, course outcomes and
4 – Every time	
3 – Usually	
2– Occasionally/Sometimes	
1 – Rarely	
0– Never	
19. Your mentor does a necessary follow-up with a	n assigned task to you. *
4 – Every time	
3 – Usually	
2 – Occasionally/Sometimes	
1 – Rarely	
○ 0 – I don't have a mentor	
20. The teachers illustrate the concepts through ex	xamples and applications. *
4 – Every time	
3 – Usually	
2 – Occasionally/Sometimes	
1– Rarely	
0 – Never	

21	The teachers identify your strengths and encourage you with level of challenges. *	providing	right
	○ 4 − Fully		
	3 – Reasonably		
	2 – Partially		
	1 – Slightly		
	0- Unable to		
22.	Teachers are able to identify your weaknesses and help you to *	overcome	them
	√ 4 − Every time		
	3 – Usually		
	2 – Occasionally/Sometimes		
	1 – Rarely		
Na <sub>10</sub>	0 – Never		
	The institution makes effort to engage students in the monitori continuous quality improvement of the teaching learning process. *	ng, review	and
(	4 – Strongly agre		
(	3 – Agree		
(	2 – Neutra		
	1 – Disagree		
(	0 – Strongly disagree		

PM	Student Satisfaction Survey (Edit) Microsoft Forms
24	. The institute/ teachers use student centric methods, such as experiential learning, participative
	learning and problem solving methodologies for enhancing learning
	experiences. *
	4 – To a great extent
	3 – Moderate
	2 – Some what
	1 – Very little
	0 – Not at all
	verticipate in overacurricular activities *
2	5. Teachers encourage you to participate in extracurricular activities. *
	4 – Strongly agree
	3 – Agree
	2 – Neutral
	1 – Disagree
	T = Disagree
	0 – Strongly disagree
_	26. Efforts are made by the institute/ teachers to inculcate soft skills, life skills and
2	employability
	skills to make you ready for the world of work. *
	4 – To a great extent
	3 – Moderate
	2 – Some what
	1 – Very little
	0 – Not at all

	27. What percentage of teachers use ICT tools such as LCD projector, Multimedia, etc. while teaching. *
	3 - 70 - 89%
	2-50-69%
	① 1-30-49%
	○ 0 – Below 29%
	28. The overall quality of teaching-learning process in your institute is very good. *
	4 –Strongly agree
	3 – Agree
	2 – Neutral
	1 – Disagree
	0 – Strongly disagree
2	29. Give three observation / suggestions to improve the overall teaching – learning experience in your institution.
	Everything Is Good
	an Ran
secret	Chara TOAC Co. Ordinator Dean Academics Principal
Feedback In	
	Dr. I. Ganesh Moorthy, M.Tech., Ph.D.,  Coordinator Internal Quality Assurance Cell  Condinator  Condinato
	Internal Quality Assurance Cell KAMARAJ College of Engineering and Technology of Engineering and Technology
https://forms.office	KAMARAJ College of Engineering and Technology (Autonomous)  .com/Pages/DesignPage.aspx?lang=en-US&origin=OfficeDotCom& CP.G. Chidumban/Nadarus Nagarung Chinoss/Dockset Dagarung Chinoss/Dockset Dag
	S.P.G. Chidambara Nadar - C. Nagammal Campus <b>S.P.G.C. Nagar, K. Vellakularn Schrift Property</b> K. Vellakularn - 625 701

(Near VIRUDHUNAGAR).

(Near VIRUDHUNAGAR).

S.P.G.C. Nagar, K. Vellakulam - 625 701 (Near VIRUDHUNAGAR)

De L. Georgh Moorley, MINGS, PLD, OR R. SURESH EARL, ME, MRAPLD. Courdinator Internal Quality Assurance Cell RAMARVJ College of Engineering and Technology (automorphia) S.P.D. Childambara Nadar - C. Nagammal Campus S.P.O.C. Nagari N. Makakulam - 626 101 S.P.G.C. Negar, K. Vellakulam - 625 701

I REST VIRUDHUNAGARI

Professor & Disen (Apedemic Courses) WHARAJ College of Segmenting and Technology

(eyamanabuA)

S.P.G. Childrafters Noder - C. Nagerarrol Compus.

(ALTA PARTY TO THE MEAN)

	Respondent
<	PRAVEEN.L   O2:19  Time to complete
1. Pl	ease confirm this is the first and only time you answer this survey *
- (	Yes
	No
2. Ac	je: *
0.000	8
3. Co	llege Name *
	llege Name * amaraj college of engineering and technology
200	
K	amaraj college of engineering and technology
4. De	amaraj college of engineering and technology  partment *
4. De	amaraj college of engineering and technology  partment *  CSE
4. De	amaraj college of engineering and technology  partment *  CSE  ECE
4. De	amaraj college of engineering and technology  partment *  CSE  ECE  EIE

Bio Technology

Other

8. What subject area are you currently pursuing?(Choose Professional for Engineering) \*

	Arts		IVIIC
0	Commerce		
0	Science		
(3)	Professional		
0	Other		

9. How much of the syllabus was covered in the class? \*

- 4 85 to 100%
- 3 70 to 84%
- 2 55 to 69%
- 1-30 to 54%
- 0 -Below 30%

10. How well did the teachers prepare for the classes? \*

- 4 –Thoroughly
- 3 Satisfactorily
- 2 Poorly
- 1 Indifferently
- 0 Won't teach at all

11. How well were the teachers able to communicate? \*

- 4 Always effective
- 3 Sometimes effective
- 2 Just satisfactorily

/22, 2:51 PM	Microsoft Forms
	1– Generally ineffective
	0– Very poor communication
. 12	2. The teacher's approach to teaching can best be described as *
	4– Excellent
	3 – Very good
	2 – Good
	1 – Fair
	O- Poor
1:	3. Fairness of the internal evaluation process by the teachers. *
	4 – Always fair
	3 – Usually fair
	2 – Sometimes unfair
	1 – Usually unfair
	O– Unfair
1	4. Was your performance in assignments discussed with you? *
	4 – Every time
	3 – Usually

2 – Occasionally/Sometimes

1 – Rarely

O- Never

1.	5. The institute takes active interest in promoting internship, student exchange, field visit
	opportunities for students. *
	⊕ 4 − Regularly
	3 – Often
	2 – Sometimes
	1 – Rarely
	O- Never
16	The teaching and mentoring process in your institution facilitates you in cognitive, social and emotional growth. *
	4 – Significantly
	3 – Very well
	2 – Moderately
	1 – Marginally
	0- Not at all
17.	The institution provides multiple opportunities to learn and grow. *
	● 4 – Strongly agree
4900	3 – Agree
(	2 – Neutral
(	1 – Disagree
(	0- Strongly disagree

18. Teachers inform you about your expected competencies, course outcomes and programme outcomes *
4 – Every time
3 – Usually
2– Occasionally/Sometimes
1 – Rarely
O– Never
19. Your mentor does a necessary follow-up with an assigned task to you. *
4 – Every time
3 – Usually
2 – Occasionally/Sometimes
1 – Rarely
0 – I don't have a mentor
20. The teachers illustrate the concepts through examples and applications. *
4 – Every time
3 – Usually
2 – Occasionally/Sometimes
1– Rarely
0 – Never

	The teachers identify your strengths and encourage you with providing right level of challenges. *
1	4 – Fully
4	3 – Reasonably
	2 – Partially
(	1 – Slightly
(	0– Unable to
22.7	eachers are able to identify your weaknesses and help you to overcome them
(	4 – Every time
(	3 – Usually
Control of the Contro	2 – Occasionally/Sometimes
(	1 – Rarely
	0 – Never
C	he institution makes effort to engage students in the monitoring, review and ontinuous uality improvement of the teaching learning process. *
(	4 – Strongly agre
.(	3 – Agree
	2 – Neutra
	1 – Disagree
(	0 – Strongly disagree

24. The institute/ teachers use student centric methods, such as experiential learning, participative learning and problem solving methodologies for enhancing learning experiences. \* ∅ 4 – To a great extent 3 – Moderate 2 – Some what 1 – Very little 0 – Not at all 25. Teachers encourage you to participate in extracurricular activities. \* 4 – Strongly agree 3 – Agree 2 - Neutral 1 – Disagree 0 – Strongly disagree 26. Efforts are made by the institute/ teachers to inculcate soft skills, life skills and employability skills to make you ready for the world of work. \* 4 - To a great extent 3 – Moderate 2 – Some what 1 – Very little 0 - Not at all

27. What percentage of teachers use ICT tools such as LCD projector, Multimedia etc. while teaching. *	ì,
4 – Above 90%	
3 - 70 - 89%	
2 - 50 - 69%	
1-30-49%	
0 – Below 29%	
28. The overall quality of teaching-learning process in your institute is very good.	*
4 –Strongly agree	
3 – Agree	
2 – Neutral	
1 – Disagree	
0 – Strongly disagree	
29. Give three observation / suggestions to improve the overall teaching – learning experience in your institution.	9
Excellent	

Derol Feedback In-charge

DOAC co-ordinator

Dr. I. Ganesh Moorthy, M.Tech., Ph.D.

Coordinator

Internal Quality Assurance Cell

(Autonomous)

S.P.G. Chidambara Nadar - C. Nagammal Campus S.P.G.C. Nagar, K. Vellakulam - 625 701 (Near VIRUDHUNAGAR)

Dean Academiceor. S. Bentricipalis.

PRINCIPAL (I/c) Dr. R. SURESH BABU, M.E., M.B.A. Ph.D. PRINCIPAL (I/c)
Professor & Dean (Academic Courses) lege of Engineering and Technology

KAMARAJ College of Engineering and Technology (Autonomous)
S.P.G. Childambara Nadar - C. Nagammal Campus, https://forms.office.com/Pages/DesignPadeAhttR21bCollege UESrgingeringfredDoctoology ute=Start#Analysis=true&FormId=Gdlm ValidoCsksEtribxHibkulame/625 701.

(Autonomous)

\$ P.G. Chidambara Nadar - C. Nagammal Can
(Autonomous)

S.P.G.C. Nagar, K. Vellakulam - 625 70 (Near VIRUDHUNAGAR). (Near VIRUDHUNAGAR).

Dt. R. Surféin Sail, ale, méalard. Professor & Deen (Acedemic Courses) (amata) (Alegorific courses)

upaniangula 🗀 💘

1-Director grace (fluid Citymann)